




twinspires

BREEDERS' CUP BETTING GUIDE



CONTENTS

- 3 How to Read a Past Performance
- 4 Breeders' Cup Race Schedule
- 5 Santa Anita at a Glance
- 7 Expert Picks for All Breeders' Cup Races
- 8 Juvenile Tipsheet
- 9 Distaff Tipsheet
- 10 Classic Tipsheet
- 11 Cruiser Looms Large In Dirt Mile
- 12 Historical Trends Distaff
- 13 Historical Trends Classic
- 14 Breeders' Cup Classic, Distaff favorites have historical angles to overcome
- 15 Historical Trends Juvenile
- 16 Enable leads contingent of European stars
- 17 Two Top Trends to Know for Churchill Downs Handicapping



HOW TO READ A PAST PERFORMANCE

TWINSPIRES CUSTOMERS GET FREE BRISNET PPs FOR TRACKS THEY WAGER ON

The Brisnet.com Ultimate PPs are the most detailed past performance product on the market and include speed ratings, pace figures, exclusive Prime Power and Class ratings, detailed jockey and trainer statistics, and pedigree information. Start using Ultimate PPs and discover why Brisnet.com is the handicapper's edge.

				n n	1 E1 E2 / Late SPD 92 99 / 90 99
© Own: Cash Is King Lic 9/2 Green, Multi-colored Crown, Green Shamrocks On White CASTELLANO JAVIER (0 0-0-0 0%)	DB. f. 3 FTMSEP 201 Sire: Street Boss (S Dam: Sheave (Mine: Brdr: Robert T Mant Trnr: Servis John C	Street Cry (IRE)) \$12,5 shaft) fuso (MD)	Prime Power: 147.1 (1st)	2016 3 2 - 0 - 1 \$295,520 99 Off (109)	5 4-0-1 \$385,520 102 0 0-0-0 \$0 0 0-0-0 \$0 0 0-0-0 \$0 0 0-0-0 \$0
2 +2016	3+2016 Graded Stakes +Btn favorite +Routes	69 33% 57% 28 7% 36% 74 30% 54% 482 18% 43%	-1.84 +0.13	Sire Stats: AWD 6.7 15%Mud 241MudSts Dam'sSire: AWD 7.3 15%Mud 820MudSts Dam'sStats: Unraced 100%2yo 1str O SoldAt: FTMSEP 2014 \$30.0k (27/47) SireAvg	1w 1sw 18.02dpi
★ Finished 3rd in last race ★ Best Dirt Speed is fastest among today's s ★ Hot Jockey in last 7 days (13 4-5-1)	starters	26 20 21	Failed as favorite in last race	Poor 'Graded Stakes' trainer record: 7% wins 28 st	S
09Apr16Kee ⁶ 1 1 ft :24 :47	PE 13 CR E1 E2/ LP I-G1 118 92 106/ 80 Ial-G2122 83 88/ 103 Ial-G2121 84 91/ 104 B 100k121 97 101/ 98	1c 2c SPD PP ST +7 +13 94 3 31 -4 -7 96 4 3½ -5 -11 99 1 6 -1 -6 102 5 1 -3 -11 99 2 3	1 321 31 1hd 31 Caste 411 31 121 17 Caste	ellanoJJ121 L '0.50 WpNMrnkRcIsVIntn n ellanoJJ122 Lf '0.20 CthrynSph? <i>LwsBy</i> {Drst\u00e4richt} urioJ120 Lf '0.10 <i>CthrynSph5</i> slndSnt4{2Ball\u00e4richt} udoRJ119 Lf '0.10 <i>CthrynSph1</i> 6Prgnss5{2Thnc	Pressed3w;bid1/4;handy 6 Diva3 Off step slow;in hand 6 IrngSk13 On left lead; handily 6
●23Apr Kee 5f ft :59³ B 1/36 03Apr Kee 4f ft :48¹ B 5/37 26Mar ●16Jan Pmm 5f ft :59³ B 1/13 08Jan Pmm 5f ft 1:00³ B 2/23 ●	Pmm 6f ft 1:13 B <i>1/1</i> 31Dec'15 Pmm 4f ft :44	13Mar Pmm 4f ft 8 B 1/76 ●20Dec'1	:48 ² B 2/42	4f ft :48 B <i>1/66</i> 24Jan Pmm 4f ft :50 ² B <i>89/10</i> 3 25Nov'15 Prx 5f ft 1:00 ³ B <i>1/14</i> ●16Nov'15 Prx	3 5f ft :59 ³ B <i>1/13</i>
13 Land Over Sea (S 1) Own: Reddam Racing Llc 5/1 White, Purple Belt, White Band On Purple Sleeves, Purple GUTIERREZ MARIO (0 0-0-0 0%)	Ch. f. 3 OBSAPR 20 Sire: Bellamy Road Dam: Belle Watling Brdr: Jack Swain III Trnr: O'Neill Doug F	(Concerto) \$7,500 (Pulpit) (KY)	Prime Power: 139.7 (4th)	Life: 8 2 - 4 - 1 \$472,000 97 Fst (107)	7 1 - 4 - 1 \$430,000 97 0 0 - 0 - 0 \$0 0 0 - 0 - 0 \$0 1 1 - 0 - 0 \$42,000 82

- BRIS Pace and Speed Pars
- 2 Jockey Stats
- Trainer Stats
- 4 Dam Stats
- 5 Sire Stats
- Sales Stats
- 7 Horse's Pedigree, Sales & Breeding Information
- BRIS Prime Power Rating
- 9 Run Style Stats
- 10 BRIS Pedigree Rating
- 1 Medication, Equipment, and Weight the Horse Will Carry
- 12 Horse's Lifetime Start Information
- 13 Owner & Jockey Silks

- Positive and Negative Comments
- Date of Race, Track, and Race Number
- Surface, Distance, and Track Conditions
- Fractional Times of Leader, Final Time, and Age Designation
- BRIS Race Rating and Class Rating
- 19 Race Type
- BRIS Pace and Speed Ratings
- 21 Post Position, Placement Throughout Race, and Finish
- Jockey and Weight
- ²³ Medication, Equipment, and Odds
- Top Finishers, Comment, and Number of Starters
- Workouts
- **BRIS Race Shapes**











BREEDERS' CUP RACE SCHEDULE

FRIDAY, NOVEMBER 1

Race Name	Purse	Distance/Surface	Eligibility	Time Zone: ET/CT/PT	TV Station
Breeders' Cup Juvenile Turf Sprint	\$1,000,000	5 furlongs on Turf	2-year-olds	4:12/3:12/2:12	NBC Sports
Breeders' Cup Juvenile Fillies Turf	\$1,000,000	1 Mile on Turf	2-year-old females	4:52/3:52/2:52	NBC Sports
Breeders' Cup Juvenile Filles	\$2,000,000	1 1/16 Miles on Dirt	2-year-old females	5:32/4:32/3:32	NBC Sports
Breeders' Cup Juvenile Turf	\$1,000,000	1 Mile on Turf	2-year-olds	6:12/5:12/4:12	NBC Sports
Breeders' Cup Juvenile	\$2,000,000	1 1/16 Miles on Dirt	2-year-olds	7:03/6:03/5:03	NBC Sports

SATURDAY, NOVEMBER 2

Race Name	Purse	Distance/Surface	Eligibility	Time Zone: ET/CT/PT	TV Station
Breeders' Cup Filly & Mare Sprint	\$1,000,000	7 Furlongs on Dirt	3-year-olds & up females	2:55/1:55/12:55	NBC Sports
Breeders' Cup Turf Sprint	\$1,000,000	5 1/2 furlongs on Turf	3-year-olds & up	3:33/2:33/1:33	NBC Sports
Breeders' Cup Dirt Mile	\$1,000,000	1 Mile on Dirt	3-year-olds & up	4:10/3:10/2:10	NBC Sports
Breeders' Cup Filly & Mare Turf	\$2,000,000	1 3/8 Miles on Turf	3-year-olds & up females	4:54/3:54/2:54	NBC Sports
Breeders' Cup Sprint	\$1,500,000	6 Furlongs on Dirt	3-year-olds & up	5:36/4:36/3:36	NBC Sports
Breeders' Cup Mile	\$2,000,000	1 Mile on Turf	3-year-olds & up	6:20/5:20/4:20	NBC Sports
Breeders' Cup Longines Distaff	\$2,000,000	1 1/8 Miles on Dirt	3-year-olds & up females	7:00/6:00/5:00	NBC Sports
Breeders' Cup Longines Turf	\$4,000,000	1 1/2 Miles on Turf	3-year-olds & up	7:40/6:40/5:40	NBC Sports
Breeders' Cup Classic	\$6,000,000	1 1/4 Miles on Dirt	3-year-olds & up	8:44/7:44/6:44	NBC Sports





AT A GLANCE

A look at the previous Spring/Summer Santa Anita meet: December 26, 2018 through June 23, 2019.

AVG. WINNING ODDS: 4.42 - 1

FAVORITE WIN%: 36% **FAVORITE ITM%:** 72%

EXOTICS	PAYOFF
Exacta	67.99
Daily Double	65.39
Trifecta	399.68
Pick 3	352.37
Superfecta	2,661.73
Roulette	5.35
Pick 4	2,066.69
Pick 5	14,859.55
Pick 6 Jackpot	77,748.14
Super High Five	6,410.62



TRACK BIAS MEET (12/26 - 06/23)

Distance	# Race	% Wire	Best Style	Best Posts
4.5fDirt	15	80%	E	Inside
6.5fDirt	86	29%	E/P	Mid/Out
1 MileDirt	112	31%	E	Outside
1 1/16mDirt	16	0%	E/P	Mid/Out
DnTf Sprint	53	30%	E	Rail
Turf Sprint	42	45%	E	Rail/Ins
DnTf Routes	3	33%	E/P	Rail/Ins
Turf Routes	187	24%	E	Rail/Ins

TRACK BIAS WEEK (06/17 - 06/23)

Distance	# Race	% Wire	Best Style	Best Posts
4.5fDirt	4	50%	E	Rail/Ins
6.5fDirt	5	40%	S	Middle
1 MileDirt	2	0%	S	Middle
1 1/16mDirt	1	0%	S	Middle
DnTf Sprint	0	0%	-	na
Turf Sprint	4	25%	E/P	Rail/Ins
DnTf Routes	0	0%	-	na
Turf Routes	11	18%	S	Rail/Ins

WHO'S HOT, WHO'S NOT

HOT TRAINERS	Starts	Wins	Place	Show	Avg. Odds	Winning Favorites	'18-'19 Win %
Gaines Carla	5	3	1	0	3.06	2	11%
Cerin Vladimir	8	3	2	0	10.05	0	16%
Cecil Ben D. A.	4	2	1	0	5.65	2	15%

HOT JOCKEYS	Starts	Wins	Place	Show	Avg. Odds	Winning Favorites	'18-'19 Win %
Espinoza Victor	8	3	0	1	7.76	2	15%
Desormeaux Kent J.	8	2	3	1	12.06	1	14%




AT A GLANCE

A look at the previous Fall/Winter Santa Anita meet: September 28, 2018 through November 4, 2018.

AVG. WINNING ODDS: 5.19 - 1 FAVORITE WIN%: 37% FAVORITE ITM%: 74%

EXOTICS	PAYOFF
Exacta	72.31
Daily Double	103.70
Trifecta	516.76
Pick 3	634.78
Superfecta	3,309.75
Pick 6	92,628.00
Pick 4	3,956.82
Pick 5	35,293.89
Pick 6 Jackpot	131,724.40
Super High Five	6,104.35



TRACK BIAS MEET (09/28 - 11/04)

Distance	# Race	% Wire	Best Style	Best Posts
5.5fDirt	18	39%	E/P	Middle
6.0fDirt	33	36%	Р	Mid/Out
1 MileDirt	27	37%	Е	Rail
1 1/16mDirt	11	0%	Е	Mid/Out
DnTf Sprint	29	48%	Е	Middle
Turf Sprint	5	20%	Р	Rail/Ins
Turf Routes	49	14%	E/P	Outside

15

10

TRACK BIAS WEEK (10/29 - 11/04)

Distance	# Race	% Wire	Best Style	Best Posts
5.5fDirt	4	25%	S	Middle
6.0fDirt	4	25%	E/P	Rail
1 MileDirt	2	50%	E	Middle
1 1/16mDirt	1	0%	Р	Inside
Turf Sprint	2	0%	E/P	Inside
DnTf Sprint	4	50%	Е	Rail/Ins
Turf Routes	8	13%	Е	Rail/Ins

0

WHO'S HOT, WHO'S NOT

Cruz Angel

Garcia Martin

HOT TRAINERS	Starts	Wins	Place	Show	Avg. Odds	Winning Favorites	'17-'18 Win %
Carava Jack	9	4	0	0	12.96	0	13%
Kruljac J. Eric	5	2	1	0	21.88	0	14%
HOT JOCKEYS	Starts	Wins	Place	Show	Avg. Odds	Winning Favorites	'17-'18 Win %
Roman Evin A.	16	4	2	2	11.46	1	16%
COLD TRAINERS	Starts	Wins	Place	Show	Avg. Odds	Beaten Favorites	'17-'18 Win %
Callaghan Simon	10	0	2	0	17.58	1	20%
COLD IOCKEYS	Starte	Wine	Place	Show	Ava Odds	Beaten Favorites	′17-′18 Win %

0

16.32

11.65

11%

11%

0

INTERNATIONAL TRENDS TO NOTE FOR 2019 BREEDERS' CUP

by Kellie Reilly

The Breeders' Cup presents a handicapping challenge in weighing the merits of so many legitimate contenders, especially the international shippers. It can help to view their performances in the context of historical trends. This method not only highlights the most productive preps, but also reveals changing patterns over time, and how they've applied to the nine previous Breeders' Cups hosted at Santa Anita.

ARC TO THE TURF

Europeans logically have had great success in the 35-year history of the Turf (G1), with a total of 22 winners based across the pond, including eight in the last 10 years. Of the 22 international winners, 10 were trained in Great Britain, six in France, and Aidan O'Brien is single-handedly responsible for Ireland's six. The unifying theme across all three countries is the significance of the Prix de l'Arc de Triomphe (G1): 12 Turf winners competed in that fall's Arc, five for O'Brien alone.

The Arc angle, arising with In the Wings (1990), has become an enduring trend that's continued apace. Just in the past decade, five Turf winners had a recent start in the French showpiece. That stat would increase to six if you include a European who'd run in a previous year's Arc. Talismanic, the 2017 Turf winner, skipped that season's Arc but had gone unplaced in the 2016 edition. (Also, recall that the scratched favorite in the 2017 Turf, Ulysses, was coming off a third in the Arc and might well have furthered the stat had he run.)

Until Enable came along to make history in 2018, the reigning Arc winner had never won a Breeders' Cup race. The trend is reliant upon horses beaten in the Arc, for they often have the class to rebound in more favorable American conditions.

If you restrict the results just to the runnings at Santa Anita, however, the internationals are no longer dominant in the Turf.


In fact, the tally is tied at five winners apiece for Europe and North America – a stat embodied in the 2003 Turf dead-heat between O'Brien's defending champion High Chaparral and Richard Mandella's Johar. Three of those European winners at Santa Anita, including High Chaparral, brought the gold standard of Arc form.

FILLY & MARE TURF

The Filly & Mare Turf (G1) presents an opposite picture. European shippers are less successful overall, taking just eight of the 20 runnings. But their percentage is much better at Santa Anita, where British-based distaffers have won four of the seven run over this course. Three of those four were trained by Sir Michael Stoute. Note that O'Brien has never won this race, and France hasn't had a winner since Banks Hill (2001).

Although the Europeans have used various stepping stones to victory, there has been an evolution in the type of races that produce winners. In the early years after the Filly & Mare Turf was introduced (1999), the international heroines were all coming out of Group 1s versus males. In the last decade, however, with the strengthening of the European pattern race program for fillies and mares, winners are able to continue at the top level in their own division.

The Prix de l'Opera (G1) is beginning to emerge as a key race, producing two of the last four European winners as well as last year's runner-up, Wild Illusion. That makes sense because the Opera is the marquee option for distaffers on the Arc undercard, and it might become roughly analogous to the Arc's role as a pointer to the Turf. Interestingly, the parallel could extend even further: both of the Filly & Mare Turf winners exiting the Opera had lost there (Midday was third in 2009 and Wuheida fourth in 2017). This hasn't reached the resonance of the "Arc losers in the Turf" angle, but it's worth watching.





MILE

European shippers have managed to wrest the Mile (G1) trophy in only 14 of 35 runnings, but as with the Filly & Mare Turf, Santa Anita has been friendlier to their prospects. Five of the nine editions staged here have gone to the internationals, or more specifically to the French.

France has excelled in this race, prevailing 10 times compared to the mere two apiece registered by Great Britain and Ireland (neither for Aidan O'Brien). The Gallic flair comes in part from Miesque (1987-88) and Goldikova (2008-10), together responsible for half the total. But even if you remove the great distaffers from the ledger, France has still won more Miles than Britain and Ireland combined.

The Prix du Moulin (G1) and Prix de la Foret (G1) are accordingly the obvious preps, but not only for the French. Just last fall, British shipper Expert Eye used the Moulin as his springboard to a coup in the Mile.

The most notable prep trend is a negative one, against the Queen Elizabeth II (G1) at Ascot. That wasn't the case in the first decade or so of the Breeders' Cup, when three Mile winners came out of placed efforts in the QE II. Since Ridgewood Pearl (1995), however, no QE II alum has gone on to capture the Mile.

JUVENILE TURF/FILLIES TURF

The Juvenile Turf (G1) and Juvenile Fillies Turf (G1) trends are in stark contrast to each other. As my colleague Vance Hanson recently observed, Europeans have landed eight of 12 editions of the Juvenile Turf, but scored only twice in the Juvenile Fillies Turf. And if you regard Wesley Ward's Hootenanny (2014) as a quasi-European after his summer campaign abroad, the international impact on the Juvenile Turf is even greater.

It's no surprise that O'Brien has won the Juvenile Turf four times, but British trainers John Gosden and Charlie Appleby have each taken it twice. Three of the last seven winners were exiting defeats in the Dewhurst (G1).

While the Europeans' Juvenile Turf strike rate is the same at Santa Anita (four of six runnings), the reverse is true of the Juvenile Fillies Turf. The only two European-based fillies to prevail in that race did so at Santa Anita. The venue might not have been as significant as the fact that both Flotilla (2012), a future French classic winner, and Britain's ill-fated Chriselliam (2013) were exceptional.

TURF SPRINTS

American-based sprinters are pitching a shut-out so far in the Turf Sprint (G1), sweeping all 11 runnings. Even worse, only one international shipper has even hit the board, Diabolical (2008), arguably because of his original American background. The results underscore how European sprinters can find this a different discipline from their straight-course game, one demanding not just high speed but proficiency around a tight-turning track with a shorter stretch.

The Juvenile Turf Sprint (G2) is too new to draw conclusions. In last year's inaugural running, Todd Pletcher's Bulletin went wire to wire, but Europeans finished third and fourth. The youngsters could prove more adaptable than their elders, so this race might not follow the lopsided trend of the Turf Sprint proper. The Breeders' Cup Distaff (G1) is one of the top events on the biggest day of racing. It has produced some memorable results by remarkable horses, with Zenyatta, Azeri, Beholder, Royal Delta and Ginger Punch among the 'who's who' of recent Distaff heroines.





HISTORICAL TRENDS BREEDERS' CUP JUVENILE TURF

by Vance Hanson

Grass racing continues to be an increasingly popular and crucial segment of the American racing landscape. One sign of this has been the explosion in the number of turf stakes, graded and otherwise, for three-year-olds over the past decade or so.

Turf opportunities for juveniles have grown, too, as evidenced by the Breeders' Cup's introduction of both the Juvenile Turf (G1) and Juvenile Fillies Turf (G1) to its program back in 2008, and the subsequent enhancement of existing or creation of prep races for them.

Despite this increased emphasis, one indisputable trend that bettors focusing on the upcoming Breeders' Cup (and seemingly those for years to come) is that the American-based two-year-old turf males continue to lag behind their European counterparts in terms of success in the Juvenile Turf after more than a decade of such growth.

With 12 editions of the Juvenile Turf in the books, American-based runners have won only four. After inaugural winner Nownownow (2007), the trophy has stayed in U.S. hands after victories by Pluck (2010), Hootenanny (2014), and Oscar Performance (2016), but even the Wesley Ward-trained Hootenanny had been battle-tested on European soil for half of his pre-Breeders' Cup campaign.

It also shouldn't be a surprise that the European invaders that won were far from the best juveniles in their respective homelands. None of the eight had previously won at Group 1 level nor did any win at that level again after their Breeders' Cup triumphs.

This is not to say there haven't been some good European invaders among the Juvenile Turf also-rans. The Juvenile Turf fields of the past two years have had the surprising distinction of including the following season's Epsom Derby (G1) winner. Masar finished fifth at Del Mar in 2017, while Anthony Van Dyck finished ninth as the favorite over testing ground at Churchill Downs in 2018.

The preponderance of Europeans in the Juvenile Turf winner's circle doesn't mean the Americans don't fare well in the race. Europeans have run one-two in the Juvenile Turf only twice, in 2008 and 2013. An all-American exacta has occurred just once, in 2014.

In contrast to the Juvenile Fillies Turf (G1), which American runners have dominated with a 10-2 edge since 2008, the Juvenile Turf perhaps will remain the domain of overseas invaders. Although flexibility is essential to looking at any race, one useful handicapping approach for the Juvenile Turf might be to concentrate first on the European contingent to find leading win contenders before analyzing the lengthier list of domestic hopefuls in search of the most likely secondary placers.





TOP EXACTA PAYOUTS FOR BREEDERS' CUP RACES

by John Mucciolo

Total handle during Breeders' Cup weekend has exceeded \$124 million in each year since the World Championships became a two-day event in 2007, and there have been some excellent payouts every year since that time.

In this piece, I will highlight the top exacta returns for each individual race, as well as shed some light as to why the returns were so rewarding over the past 12 years.

Classic (2011 — \$444.80)

In a race lacking a standout, Drosslmeyer rallying to win at 14-1 followed by fellow 14-1 shot Game On Dude spiked the handsome return under the Twin Spires.

Turf (2010 — \$172.60)

At Churchill Downs, Dangerous Midge tracked early leader Champ Pegasus throughout and inched clear in the lane for trainer Brian Meehan. The latter held well to be a clear second, while even-money choice Behkabad could only muster third which helped the exacta return.

Distaff (2009 — \$171.60)

With 9-5 choice Careless Jewel opening up a huge lead on the backside and caving in the stretch, the Distaff opened up for all contenders. The 8-1 Life is Sweet got the better of Bill Mott's Mushka, who went off at 16-1 at the Great Race Place.

Filly and Mare Turf (2008 — \$449.20)

The exquisite Forever Together rallied for the win at Santa Anita for Jonathan Sheppard as the 9-2 third choice. But it was the surprising runner-up performance by Sealy Hill at 48-1 that made this exacta so rewarding.

Mile (2011 — \$1,979.60)

With the legendary Goldikova finishing just third in her attempt for a fourth consecutive Mile tally, the Dale Romans-trained Court Vision pulled off one of the biggest upsets in Breeders' Cup history. He was the longest shot on the board at a whopping 64-1, with 11-1 shot Turallure capping the bonanza payout beneath the Twin Spires.

Sprint (2009 — \$455.80)

At Santa Anita, locally based horses finished one-two when 25-1 chance Dancing in Silks got the better of the 15-1 Crown of Thorns in a thrilling finish. Zensational and Gayego, the top-two choices in the betting, finished fifth and fourth, respectively.

Dirt Mile (2010 — \$816.20)

Dakota Phone, the biggest price on the board, spearheaded the substantial exacta for conditioner Jerry Hollendorfer. Sent off at 37-1, he finished atop 5-1 third choice Morning Line by a head at Churchill Downs.

Turf Sprint (2008 — \$786.20)

The inaugural running of this race was held at Santa Anita down the hillside turf course. Local hopeful Desert Code had just one horse beaten early but closed best of all under Richard Migliore. The 36-1 longest price in the field was a half-length ahead of third-choice Diabolical, at 5-1.

Filly and Mare Sprint (2017 — \$2,060.40)

At Del Mar, Bar of Gold was dismissed at 66-1 odds but rallied from next to last to pull off the biggest upset of the day for John Kimmel. Canadian-based Ami's Mesa was an unlucky loser at a healthy 18-1, capping the astronomical exacta.

Juvenile (2009 — \$334.80)

On the all-weather surface at Santa Anita, Godolphin's Vale of York stunned 2-1 favorite Lookin at Lucky by a head. The winner was sent postward at odds of 30-1 in his U. S. debut.

Juvenile Fillies (2014 — \$1,557.20)

Conditioner D. Wayne Lukas has won numerous races in his lifetime with longshots. But one of his most notable came when the 61-1 Take Charge Brandi wired the field as the biggest number on the board. She beat 5-1 Top Decile by a half-length to spearhead a whopping exacta payout.

Juvenile Turf (2011 — \$964.00)

Aidan O'Brien's Wrote winning the race and returning \$25.20 was not the biggest surprise in a wide-open field. The value of the huge exacta came from runner-up Excaper, who led late and held second at a 33-1 price at Churchill Downs.

Juvenile Fillies Turf (2008 — \$350.20)

The first edition of this race at Santa Anita gave conditioner Chad Brown his first of five winners of the affair. Maram, at 11-1, topped Heart Shaped at 10-1 in a thrilling finish. The hefty return had much to do with the favored Laragh and second choice Consequence missing the top two.

Juvenile Turf Sprint (2018 — \$239.40)

Bulletin led throughout as the 4-1 second betting option, but it was the runner-up performance by Chelsea Cloisters, as the second longest price on the board at 24-1, that keyed the return in its inaugural running.



Juvenile Fillies (2014 — \$1,557.20)

Conditioner D. Wayne Lukas has won numerous races in his lifetime with longshots. But one of his most notable came when the 61-1 Take Charge Brandi wired the field as the biggest number on the board. She beat 5-1 Top Decile by a half-length to spearhead a whopping exacta payout.

Juvenile Turf (2011 — \$964.00)

Aidan O'Brien's Wrote winning the race and returning \$25.20 was not the biggest surprise in a wide-open field. The value of the huge exacta came from runner-up Excaper, who led late and held second at a 33-1 price at Churchill Downs.

Juvenile Fillies Turf (2008 — \$350.20)

The first edition of this race at Santa Anita gave conditioner Chad Brown his first of five winners of the affair. Maram, at 11-1, topped Heart Shaped at 10-1 in a thrilling finish. The hefty return had much to do with the favored Laragh and second choice Consequence missing the top two.

Juvenile Turf Sprint (2018 — \$239.40)

Bulletin led throughout as the 4-1 second betting option, but it was the runner-up performance by Chelsea Cloisters, as the second longest price on the board at 24-1, that keyed the return in its inaugural running.





Introducing TwinSpires BetShare!

Divide your bet into shares. Your friends can join in and split the bet cost, as well as the earnings! Available on our newest wagering platform.



